Bird Field Note Shrubby Draw Surveys, Raptor Counts, and Raptor Banding 10/31/14

Compiled By: Debbie Leick



Shrubby Draw Surveys- October 23rd and 30th Kate Stone

We wrapped up fall shrubby draw surveys this week. Our last two days of surveys yielded low numbers and low species diversity. A large flock of American Robins in Sheep Camp made up the bulk of the numbers on October 23rd. The arrival of overwintering American Tree Sparrows on October 30th was a fitting end to our fall surveys.



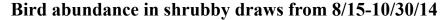
Species detected in shrubby draw surveys October 23rd and 30th

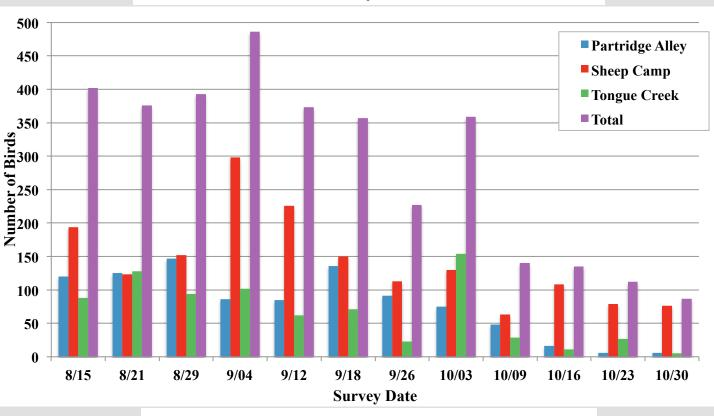
October 23 rd						
	Partridge Alley	Sheep Camp	Tongue Creek	Total		
American Robin		43	3	46		
American Goldfinch		5	16	21		
Dark-eyed Junco		9		9		
Red-breasted Nuthatch		5		5		
White-throated Sparrow		5		5		
Black-billed Magpie	2	1	1	4		
Northern Flicker	2	2		4		
Unknown Sparrow			4	4		
Black-capped Chickadee		3		3		
Clark's Nutcracker		2		2		
Song Sparrow	2			2		
White-crowned Sparrow			2	2		
Downy Woodpecker		1		1		
Golden-crowned Kinglet			1	1		
Long-eared Owl		1		1		
Northern Shrike		1		1		
Ruby-crowned Kinglet		1		1		
Total	6	79	27	112		
Species Richness	3	13	6	17		
October 30 th						

	Partridge Alley	Sheep Camp	Tongue Creek	Total
American Tree Sparrow		16	2	18
Black-capped Chickadee		13		13
House Finch		11		11
American Robin		10		10
Cedar Waxwing		10		10
Gray Partridge		7		7
House Sparrow	4			4
Northern Flicker		2	2	4
Red-breasted Nuthatch		3		3
Song Sparrow	2			2
Black-billed Magpie		1		1
Downy Woodpecker			1	1
Golden-crowned Kinglet		1		1
White-crowned Sparrow		1		1
Wilson's Snipe		1		1
Total	6	76	5	87
Species Richness	2	12	3	15

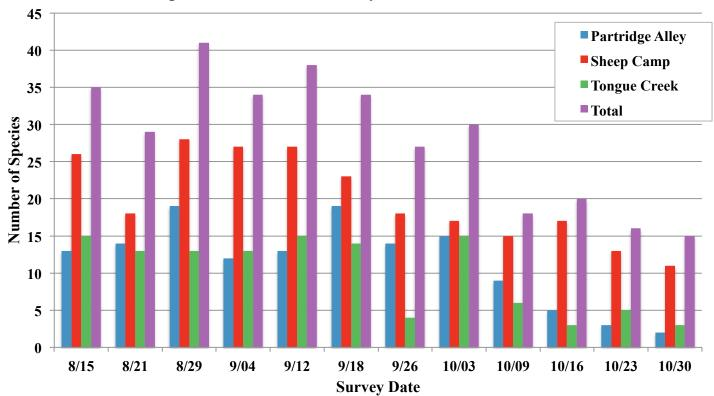
Shrubby Draw Summary

We saw high but variable bird abundance and species richness through the first week in October. We recorded our highest abundance in the first week of September, and highest species richness the last week of August.





Species richness in shrubby draws from 8/15-10/30/14





Raptor Migration Update Raptor Counts: 10/21/2014-10/27/2014



This week we recorded 161 raptors of 12 different species. The string of low daily totals from last week continued; we averaged just 13.1 migrants per day from October 13 to October 25. On October 26 and 27, we counted 131 birds, primarily Red-tailed Hawks, Rough-legged Hawks, and eagles. We saw a similar pattern in 2012 and 2013, where long lulls in mid-October were broken by relatively high daily counts towards the end of the month. We expect most days to be slow as we head into the last couple weeks of this fall's surveys, with occasional high counts composed primarily of buteos.

Weekly (10/21-10/27) and Seasonal Raptor Totals				
		Weekly Total	Season Total	
Eagles	Golden Eagle	10	40	
	Bald Eagle	20	42	
	Unknown Eagle	0	0	
Accipiters	Sharp-shinned Hawk	5	325	
	Cooper's Hawk	5	264	
	Northern Goshawk	1	22	
	Unknown Accipiter	3	84	
Buteos	Red-tailed Hawk	68	745	
	Rough-legged Hawk	34	79	
	Swainson's Hawk	ſ	28	
	Broad-winged Hawk	0	41	
	Ferruginous Hawk	0	4	
	Unknown Buteo	4	39	
	American Kestrel	0	310	
	Merlin	2	39	
Falcons	Peregrine Falcon	0	23	
	Prairie Falcon	1	24	
	Unknown Falcon	0	8	
	Northern Harrier	2	98	
	Osprey	3	81	
Other	Turkey Vulture	0	1,089	
	Unknown Hawk	2	24	
	TOTAL	161	3,409	

Raptor Trapping 10/21/2014-10/27/2014



This week we captured just one Red-tailed Hawk at our Indian Ridge trapping blind. Though we saw relatively high numbers of buteos and eagles pass by on October 26 and 27, they flew at distances and heights too far to lure into our stations.

Trapping summary 10/21-10/27					
		Weekly Total		Season Total	
		Indian Ridge	West Baldy	Indian Ridge	West Baldy
	Sharp-shinned Hawk	0	0	8	11
Accipiters	Cooper's Hawk	0	0	0	7
	Northern Goshawk	0	0	0	1
Buteos	Red-tailed Hawk	1	0	8	1
	Rough-legged Hawk	0	0	2	0
	American Kestrel	0	0	10	0
F 1	Merlin	0	0	9	0
Falcons	Prairie Falcon	0	0	3	0
	Peregrine Falcon	0	0	3	1
Other	Northern Harrier	0	0	1	1
	TOTAL	1	0	44	22

We frequently saw a Rock Wren near the Indian Ridge trapping blind.



